

Opus Shariah Dynamic Income Fund (**OPUS SDIF**)

QUARTERLY REPORT

3rd QUARTERLY REPORT (1 JANUARY to 31 MARCH 2025)

FOR FINANCIAL YEAR ENDING 30 JUNE 2025

TABLE OF CONTENTS

Shariah Adviser's Report as at 31 March 20251
Portfolio Report & Review2
Portfolio Report as at 31 March 2025
- Portfolio Appraisal (Fixed Income) Valuation Date: 31 March 202511
- Statement of Financial Position as at 31 March 202513
- Statement of Comprehensive Income for the Quarter Ended 31 March 202514
- Purchases for the Quarter Ended 31 March 202515
- Sales and Realised Gain / (Losses) for the Quarter Ended 31 March 202517

OPUS SHARIAH DYNAMIC INCOME FUND

SHARIAH ADVISER'S REPORT

To the Unitholders of Opus Shariah Dynamic Income Fund ("Fund")

We hereby confirm the following:

- 1 To the best of our knowledge, after having made all reasonable enquiries, OPUS ASSET MANAGEMENT SDN. BHD. has operated and managed the Fund during the period covered by these financial statements in accordance with the Shariah principles and complied with the applicable guidelines, rulings or decisions issued by the Securities Commission Malaysia pertaining to Shariah matters; and
- 2 The asset of the Fund comprises of instruments that have been classified as Shariah compliant.

MOHD FADHLY MD. YUSOFF Shariah Adviser 28 May 2025

Opus Shariah Dynamic Income Fund

MANAGER'S REPORT - 3rd QUARTERLY REPORT FOR FINANCIAL YEAR ENDING 30 JUNE 2025

Market Review, Outlook & Strategy.

Market Review

Volatility ensued over the first quarter of 2025 across global markets, in the backdrop of a very uncertain environment. President Trump, who assumed office in January, moved swiftly, implementing numerous policies, including the dreaded tariff measures which resulted in major movements across global markets, as investors were left guessing on the potential impact to the global economy.

Tariffs Imposed in Q1 2025:

- 25% on Canadian and Mexican imports (10% on Canadian oil)
- 20% on China imports
- 25% on foreign steel and aluminium imports

In addition, President Trump also announced plans to impose "reciprocal tariffs," along with additional duties on cars, semiconductors, and pharmaceuticals. Not surprisingly, the environment turned notably risk-off, with safe haven assets such as gold and bonds outperforming while equities and cryptocurrencies experienced sell-offs.

Although bonds started the quarter poorly after a hot consumer price index (CPI) report in January sent yields higher, bonds rallied strongly over rising concerns about the economy, with the 10-Year US Treasury (UST) yield declining all the way from 4.794% on 14 January to as low as 4.159% in March. Overall, UST yields fell 21 - 43 basis points (bps) across the curve during the quarter.

In contrast, risk assets were the losers in the quarter, as investors sought safety in bonds. The S&P 500 fell into correction territory in March after hitting a record high of 6,144 points in February. The index declined 4.6% in the quarter, the worst quarterly performance since Q3 2022. Meanwhile, bitcoin fell 12.5% to close the quarter at USD 82,538.

The Federal Reserve (Fed) had kept its interest rates unchanged in both of its meetings in January and March and revised its inflation outlook for the year upwards, projecting a rate of 2.7%, an increase from the previous forecast of 2.5%. While the latest dot plot suggests a total of 50bps in rate cuts for 2025, market expectations have shifted towards a more dovish trajectory, driven by mounting concerns over slower growth despite the presence of sticky inflation. Latest domestic product (GDP) growth forecast for 2025 puts the figure at 1.7%, marking a stark slowdown from a 2.8% growth registered last year.

The Eurozone, meanwhile, had its own share of excitement. Yields of the German Bund soared after the government approved an amendment to its constitution which allows defense spending above 1% of GDP to bypass the existing debt brake, a fiscal rule designed to limit government borrowing. This fiscal stimulus is perceived by investors as a much-needed boost to the German economy, which has been lagging behind other major economies since the pandemic, as its manufacturing sector struggled to recover. That said, overall growth prospects remain weak, with the latest forecast indicating the eurozone's economy growing by 0.9% in 2025 (2024: 0.8% growth).

With inflation decelerating and a still weak economic outlook, the European central bank (ECB) continued its accommodative monetary policy stance during the first quarter of 2025, implementing further reductions in interest rates. The ECB reduced its key rates by 25 bps in both its January and March meetings, bringing the cumulative cuts to the quarter to 50 bps (3.00% to 2.50%). The ECB's dovish stance is expected to continue, especially with the announced tariffs also posing a risk to economic growth.

China's economy showed signs of stabilisation following a GDP growth of 5.4% YoY in Q4 2024 which allowed the country to just meet its 5% growth target for 2024. The better-than-expected growth in the final quarter was mainly due to government stimulus measures and strong industrial output. The global superpower has once again set a 5% GDP growth target for 2025 and have announced multiple stimulus measures to achieve it. The fiscal deficit target was increased from 3% to 4% of GDP, while targets for special local government bond issuance and ultra-long term bond issuance were raised by 12.8% and 30% respectively. These measures are anticipated to help spur domestic consumption and offset the potential decline in exports due to effects of US tariffs.

On the domestic front, Malaysia's economic indicators signalled a sustained momentum. Even though Q4 2024 GDP registered a lower growth of 5% YoY (Q3 2024: 5.4%) due to softer export activities, full year growth remained intact at 5.1% YoY supported by resilient domestic consumption and private investment in infrastructure and technology projects. Annual inflation rate had declined to 1.5% YoY in March (the lowest since Jan'24), while the labour market remained strong with the unemployment rate at its lowest in almost a decade at 3.1%.

Malaysian Government Securities (MGS) has yet again proven to be a reliable space to be in, amid all the volatility seen in global markets as yields fell at a steady pace during the quarter. The overall yield curve steepened slightly, with yields ending between 4 to 9 bps lower. Demand for govvies remained strong, supported by local institutions. This was evidenced by the strong bid-to-cover (BTC) of around 2 - 3 times for local govvies tenders. The only exception being the recent 10-Year MGS auction, which saw a BTC of just 1.67x.

Trading activity surged in Q1 2025, with total market volume reaching RM375 billion from RM289 billion the previous quarter. The increase was largely attributable to local government securities, which saw a 34% increase in trading volumes to RM331 billion (Q4 2024: RM247 billion). Corporate bond volumes remained stable, with a slight uptick to RM44.5 billion from RM42.3 billion in Q4 2024.

Market Outlook

We continue to monitor the impact of tariff measures closely, as the situation remains dynamic. The current tariff measures being implemented are regressive and could potentially lead to a global trade war as affected countries consider retaliatory measures. Hence, we expect global growth to decelerate, and that the trend of easing rate cuts will continue as central banks attempt to support their economies.

UST yields are anticipated to remain volatile, as the Fed navigates a very tricky environment of higher risk to inflation and slower growth. We maintain our forecast of a 0 - 50 bps rate cut for 2025, but with higher possibility of rate cuts in 2H2025 as we expect US growth to slowdown due to impact of tariff.

On the local front, we expect the Malaysia bond market to be supported by the resilient economy, improving fiscal position, and strong demand from local institutions. We expect GDP growth for 2025 to be within the range of 4.5% - 5.0% (BNM's Expectations: 4.5% - 5.5%) and the Overnight policy rate (OPR) to maintain at 3.00% for the time being. However, key risk to our views includes the impact of the reciprocal tariffs which is expected to result in a global economic slowdown. If growth is revised to low 4%, there is a possibility of a 25bps rate cut in the OPR. With events still unfolding, we continue to remain vigilant and closely monitor the full impact on our local economy going forward.

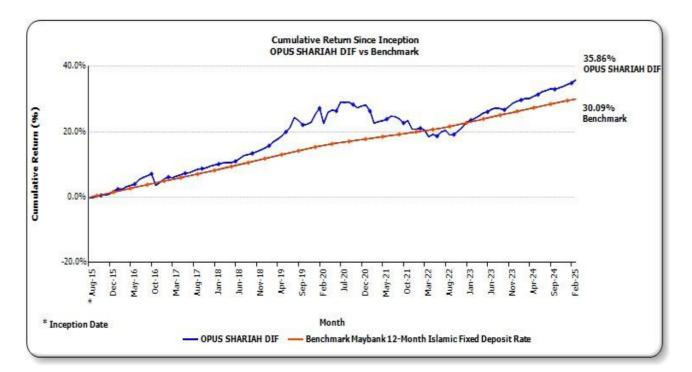
Strategy

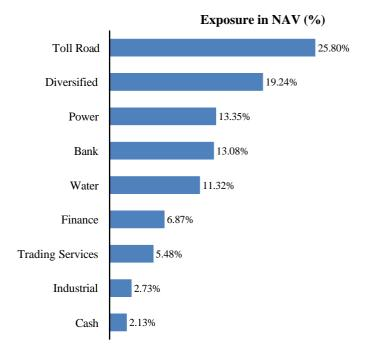
We continue to observe the extent of tariffs effects to translate into growth cut. We expect the easing cycle to continue globally as government brace for slower economic growth. We pay close attention for any downside risk to growth and any upward inflation pressure. On the local front, we expect the Malaysia bond market to be supported by the resilient economy, improving fiscal position, and strong demand from local institutions.

As such, we aim to lengthen our duration range to 5-7 years with focus on corporate credits while taking opportunity to trade on the long government bonds.

Performance: Outperformed benchmark by 5.77% since inception

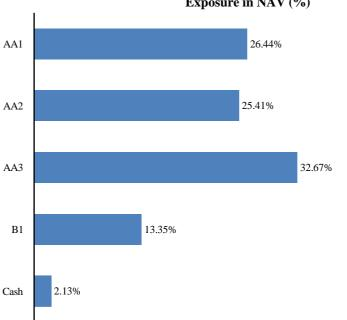
As at 31 March 2025, the Fund was 97.87% invested while 2.13% was held in cash. The Fund's TWRR since inception was 35.86% compared to the benchmark of 30.09%, which is the accreted value since inception of the Maybank 12-Month Islamic Fixed Deposit Rate. Hence, the Fund outperformed the benchmark by 5.77%. For the calendar year-to-date period, TWRR for the fund was 1.42% against the benchmark TWRR of 0.59%. The Fund had a duration of 5.18 years. The average rating of the portfolio was A1. Apart from cash, 84.52% are rated at least AA3, which are generally quite liquid. For corporate bonds rated lower than AA3, bid-offer spreads are generally wider due to the less liquid market conditions.





Distribution By Sector as at 31 March 2025

Distribution By Rating as at 31 March 2025



Exposure in NAV (%)

Opus Shariah Dynamic Income Fund

MANAGER'S REPORT - 3rd QUARTERLY REPORT FOR FINANCIAL YEAR ENDING 30 JUNE 2025

INFORMATION ON THE OPUS SHARIAH DYNAMIC INCOME FUND (OPUS SDIF or "the Fund")

Fund Name	: Opus Shariah Dynamic Income Fund
Category	: Fixed Income
Туре	: Income and Growth
Fund's Launch Date	: 6 August 2015
Financial Year End	: 30 June
Benchmark	: Maybank 12-Month Islamic Fixed Deposit Rate

Investment Objective

The Fund aims to achieve higher returns than 12-Month Fixed Islamic Deposit Rate over the medium to long-term*, while preserving capital** and providing opportunity for income.

Notes:

* The Manager regards 3 to 5 years as medium-term and more than 5 years as long-term.

** OPUS SDIF is neither a capital guaranteed fund nor a capital protected fund.

Investment Strategy

The Fund's investment maturity profile is subject to active maturity structure management based on the profit rate outlook without any portfolio maturity limitation.

This means, the Fund may invest in Sukuk, Islamic money market instruments, Islamic placement of deposits and other permitted investments with varying maturities such as 3 months, 6 months, 1 year, 3 years, 5 years, 10 years or more. The Fund will only invest in instruments denominated in Ringgit Malaysia Sukuk.

Distribution Policy

The Fund intends to distribute income, if any, at least once a year on best effort basis. The Fund may distribute from realised income, realised gains and/or capital. For avoidance of doubt, the Fund will not distribute out of the unrealised income and/or unrealised gains. The Manager reserves the right not to distribute at its absolute discretion.

Given the nature of the Fund, all income distributions will be paid out to the Unit Holders via cheques or telegraphic transfer. However, Unit Holders may instruct that the distributions declared be reinvested into additional units of the Fund at the time of application.

Payment of distributable income shall be made within ten (10) Business Days from the income declaration date.

All reinvestments will be made at the NAV per Unit of the income declaration date. The allotment of Units for the reinvestment shall be made within two (2) Business Days after the income declaration date. There is no sales charge imposed for such re-investment of Units.

Opus Shariah Dynamic Income Fund

MANAGER'S REPORT - 3rd QUARTERLY REPORT FOR FINANCIAL YEAR ENDING 30 JUNE 2025

OPUS SDIF	31 March 2025	31 December 2024
Net Asset Value (RM)	36,803,820.36	26,089,307.33
Net Asset Value Per unit (RM)	0.9832	0.9796
Total Units in Circulation (units)	37,432,868.8809	26,632,521.3894
Selling / Repurchase price (RM)	0.9832	0.9796

OPUS SDIF	1 July 2024 - 31 March 2025	1 July 2024 - 31 December 2024
Portfolio Turnover Ratio (PTR) for the financial year	1.58 times	1.06 times
Net distribution per unit for the financial year (RM)*	0.0270	0.0165
Daily Return Volatility for the financial year **	0.02%	0.03%

* Distributions were made on 25 July 2024, 27 August 2024, 25 September 2024, 28 October 2024, 26 November 2024, 23 December 2024, 22 January 2025, 24 February 2025 and 24 March 2025. ** measured by standard deviation of daily returns.

Other Information

There is no change in key investment team and delegates.

OPUS ASSET MANAGEMENT SDN BHD

PORTFOLIO REPORT

Opus Shariah Dynamic Income Fund (OPUS SDIF)

VALUATION DATE : 31 MARCH 2025



B-19-2, NORTHPOINT OFFICES, MID VALLEY CITY, NO 1, MEDAN SYED PUTRA UTARA, 59200 KUALA LUMPUR, MALAYSIA

: 603-2288 8882 General Line **Client Services Tel** : 603-2288 8833 Fax : 603-2288 8889

Client Services Email : clientservices@opusasset.com **Company Website** : https://www.opusasset.com/

Portfolio Appraisal

			••				
		Valua	ation Date : 31 Mar 2025				
Stock Name	Quantity	Port (%)	Clean Cost	Market Value + AP	Price Val (Clean)	Rating	Sector
Currency : MYR							
Cash & Cash Equivalent (MYR)							
Account Payable	-	(0.1)	(42,438)	(42,438)	-		
Account Receivable	-	-	-	-	-		
Cash At Bank	-	0.1	32,318	32,318	-		
Non Low Risk Asset (Islamic)							
<u>STDI</u>							
Public Islamic Bank Berhad MYR STDI	-	2.2	795,000	795,261	-	/Cash	
STDI Total	-	2.2	795,000	795,261	-		
Non Low Risk Asset (Islamic) Total	-	2.2	795,000	795,261	-		
Total - Cash & Cash Equivalent	-	2.1	784,880	785,141	-		
Sukuk (MYR)							
Non Low Risk Asset (Islamic)							
<u>Straight Sukuk</u>							
AEON CO. 4.00% 16.08.29	2,000,000	5.5	2,005,000	2,018,365	100.45	RAM/AA2	Trading Services
AEON CREDIT 4.22% 06.03.31	2,500,000	6.9	2,509,250	2,529,115	100.86	RAM/AA3	Finance
Anih 5.70% 27.11.26	3,750,000	10.6	4,027,708	3,910,681	102.36	MARC/AA-	Toll Road
DUKE3 5.44% 23.08.29	5,500,000	15.2	5,719,650	5,582,860	100.97	MARC/AA-	Toll Road
MEX II 5.60% 29.04.26	4,700,000	-	4,911,030	-	-	MARC/D	Toll Road
MEX II 5.90% 27.04.29	5,000,000	-	5,328,000	-	-	MARC/D	Toll Road
OSK Rated 4.05% 04.03.32	2,500,000	6.9	2,500,000	2,526,017	100.73	MARC/AA	Diversified
OSK Rated 4.12% 02.03.35	4,500,000	12.4	4,500,000	4,554,632	100.90	MARC/AA	Diversified
Press Metal 4.06% 19.03.35	1,000,000	2.7	1,004,100	1,006,406	100.50	RAM/AA1	Industrial
RHB Bank Bhd 3.99% 18.10.34	4,500,000	12.4	4,471,600	4,558,486	99.50	RAM/AA1	Bank



B-19-2, NORTHPOINT OFFICES, MID VALLEY CITY, NO 1, MEDAN SYED PUTRA UTARA, 59200 KUALA LUMPUR, MALAYSIA

 General Line
 : 603-2288 8882

 Client Services Tel
 : 603-2288 8833

 Fax
 : 603-2288 8889

Client Services Email Company Website

es Email : clientservices@opusasset.com /ebsite : https://www.opusasset.com/

Portfolio Appraisal

Valuation Date : 31 Mar 2025												
Stock Name	Quantity	Port (%)	Clean Cost	Market Value + AP	Price Val (Clean)	Rating	Sector					
SPRE 5.04% 17.07.25	5,000,000	13.3	5,042,500	4,912,840	97.24	RAM/B1	Power					
YTL Pwr 4.210% 20.03.2040	1,000,000	2.8	1,003,300	1,019,304	101.79	RAM/AA1	Water					
YTL Pwr 4.30% 11.10.39	3,000,000	8.5	3,048,900	3,146,169	102.85	RAM/AA1	Water					
Straight Sukuk Total	44,950,000	97.2	46,071,038	35,764,876	78.82							
<u>Variable / Callable Sukuk</u>												
CIMB GH Bhd T-2 SRI 4.40% 08.09.32 (FC 08.09.27)	250,000	0.7	249,818	253,803	101.26	RAM/AA2	Bank					
Variable / Callable Sukuk Total	250,000	0.7	249,818	253,803	101.26							
Non Low Risk Asset (Islamic) Total	45,200,000	97.9	46,320,856	36,018,679	78.94							
Total - Sukuk	45,200,000	97.9	46,320,856	36,018,679	78.94							
Total Investment in MYR	45,200,000	100.0	47,105,736	36,803,820	78.94							
Portfolio Total (MYR)		100.0	47,105,736	36,803,820	78.94							



B-19-2, NORTHPOINT OFFICES, MID VALLEY CITY, NO 1, MEDAN SYED PUTRA UTARA, 59200 KUALA LUMPUR, MALAYSIA

General Line Fax

: 603-2288 8882 Client Services Tel : 603-2288 8833 : 603-2288 8889 Company Website

Client Services Email : clientservices@opusasset.com : https://www.opusasset.com/

OPUS SHARIAH DIF

Statement of Financial Position As At 31 Mar 2025

	<u>31-Mar-2025</u> <u>MYR</u>	<u>31-Dec-2024</u> <u>MYR</u>
Assets		
Current Assets		
Islamic Deposits with Financial Institutions	794,999.82	1,183,412.79
Cash at Bank	32,318.07	32,699.64
Profit Receivable from Islamic Deposits	261.37	97.27
Profit Receivable from Sukuk	337,009.32	352,146.20
Trade Receivable	-	-
Other Receivable	-	-
Sub Total for Current Assets	1,164,588.58	1,568,355.90
Investment		
Government Investment Issues	-	-
Corporate Sukuk	35,681,670.00	24,566,093.00
Islamic Short Term Commercial Papers	-	-
Sub Total for Investment	35,681,670.00	24,566,093.00
Total Assets	36,846,258.58	26,134,448.90
Liabilities		
Current Liabilities		
Accrued Management Fees	(24,909.33)	(29,971.95)
Accrued Trustee Fees	(1,556.67)	(1,873.10)
Accrued Fund Accounting Fees	-	-
Accrued Audit Fees	(5,293.68)	(3,554.88)
Other Accrued Fees	(10,678.54)	(9,741.64)
Accrued GST	-	-
Trade Payable	-	-
Other Creditors	<u> </u>	-
Sub Total for Current Liabilities	(42,438.22)	(45,141.57)
Total Liabilities	(42,438.22)	(45,141.57)
Total Portfolio Value	36,803,820.36	26,089,307.33
Fund Capital		
Equity		
Capital	44,453,076.16	33,826,810.52
Retained Profit / (Loss)	27,108,985.97	27,108,985.97
Profit / (Loss) this year	3,201,346.36	2,777,640.30
Total Distribution	(37,959,588.13)	(37,624,129.46)
Sub Total for Equity	36,803,820.36	26,089,307.33
Total Fund Capital	36,803,820.36	26,089,307.33



B-19-2, NORTHPOINT OFFICES, MID VALLEY CITY, NO 1, MEDAN SYED PUTRA UTARA, 59200 KUALA LUMPUR, MALAYSIA



General Line

Fax

: 603-2288 8882 Client Services Tel : 603-2288 8833 : 603-2288 8889

Client Services Email : clientservices@opusasset.com Company Website : https://www.opusasset.com/

Statement of Comprehensive Income for financial period from 1 Jar	n 2025 to 31 Mar 2025	
	<u>01-Jan-2025</u> <u>to 31-Mar-2025</u> <u>MYR</u>	<u>01-Jan-2024</u> <u>31-Mar-2024</u> <u>MYR</u>
Profit Income		
Investment Profit Income		
Profit Income from Sukuk	290,450.76	1,866,843.40
Profit Income from Islamic Deposits	42,840.87	27,464.31
Realised Gain / (Loss) on Sales Investments	(236,422.50)	(117,050.00)
Unrealised Gain / (Loss) on Holdings	392,172.00	455,502.75
Sub Total For Investment Profit Income	489,041.13	2,232,760.46
Total Profit Income	489,041.13	2,232,760.46
Expenses		
Management Fees	(58,858.66)	(335,133.51)
Trustee Fees	(3,678.63)	(20,945.85)
Fund Accounting Fees	-	-
Other Expenses	(2,675.70)	(2,697.24)
Bank Charges	(86.00)	(110.00)
GST Charges	-	-
MyClear Charges	(36.08)	(210.63)
Total Expenses	(65,335.07)	(359,097.23)
Net Total Profit/ (Loss)	423,706.06	1,873,663.23



B-19-2, NORTHPOINT OFFICES, MID VALLEY CITY, NO 1, MEDAN SYED PUTRA UTARA, 59200 KUALA LUMPUR, MALAYSIA

: 603-2288 8882 General Line **Client Services Tel** Fax : 603-2288 8889

: 603-2288 8833

Client Services Email Company Website

: clientservices@opusasset.com : https://www.opusasset.com/

	Purchases From 1 Jan 2025 To 31 Mar 2025												
Trade Date	Settle Date	Security Code	Security Description	Currency	Quantity	Clean Price	YTM Cost (%)	Clean Cost (A)	Accrued Profit (B)	Total Cost (A) + (B)	Broker	*Trade Type	
12/Feb/2025	14/Feb/2025	VN240281	RHB Bank Bhd 3.99% 18.10.34	MYR	2,500,000.00	99.36	4.0700	2,484,000.00	32,521.23	2,516,521.23 RHB	nvestment Bank Berhad	1	
12/Feb/2025	14/Feb/2025	VS240275	YTL Pwr 4.30% 11.10.39	MYR	3,000,000.00	101.63	4.1500	3,048,900.00	44,531.51	3,093,431.51 RHB	nvestment Bank Berhad	1	
03/Mar/2025	04/Mar/2025	VK250095	OSK Rated 4.05% 04.03.32	MYR	2,500,000.00	100.00	4.0500	2,500,000.00	0	2,500,000.00 Malay	an Banking Berhad	0	
03/Mar/2025	04/Mar/2025	VN250096	OSK Rated 4.12% 02.03.35	MYR	4,500,000.00	100.00	4.1200	4,500,000.00	0	4,500,000.00 Malay	an Banking Berhad	0	
04/Mar/2025	06/Mar/2025	PJ250001	AEON CREDIT 4.22% 06.03.31	MYR	2,500,000.00	100.37	4.1500	2,509,250.00	0	2,509,250.00 CIMB	Bank Berhad	0	
10/Mar/2025	12/Mar/2025	VI240209	AEON CO. 4.00% 16.08.29	MYR	2,000,000.00	100.25	3.9400	2,005,000.00	5,041.10	2,010,041.10 RHB	nvestment Bank Berhad	1	
10/Mar/2025	12/Mar/2025	VN240281	RHB Bank Bhd 3.99% 18.10.34	MYR	2,000,000.00	99.38	4.0700	1,987,600.00	31,701.37	2,019,301.37 RHB I	nvestment Bank Berhad	1	
17/Mar/2025	19/Mar/2025	VN250118	Press Metal 4.06% 19.03.35	MYR	1,000,000.00	100.41	4.0100	1,004,100.00	0	1,004,100.00 Malay	an Banking Berhad	0	



B-19-2, NORTHPOINT OFFICES, MID VALLEY CITY, NO 1, MEDAN SYED PUTRA UTARA, 59200 KUALA LUMPUR, MALAYSIA

General Line	: 603-2288 8882
Client Services Tel	: 603-2288 8833
Fax	: 603-2288 8889

Client Services Email Company Website

ail : clientservices@opusasset.com : https://www.opusasset.com/

OPUS SHARIAH DIF

Trade Date	Settle Date	Security Code	Security Description	Currency	Quantity	Clean Price	YTM Cost (%)	Clean Cost (A)	Accrued Profit (B)	Total Cost (A) + (B)	Broker	*Trad Type
17/Mar/2025 20/Mar/	20/Mar/2025	VS250122	YTL Pwr 4.210% 20.03.2040	MYR	1,000,000.00	100.33	4.1800	1,003,300.00	0	1,003,300.00 CIN	B Bank Berhad	0
				MYR	21,000,000,00		-	21,042,150.00	113,795.21	21,155,945.21		

Note

* Trade Type:

0 - Normal Trade

1 - Cross Trade

2 - Transfer In



B-19-2, NORTHPOINT OFFICES, MID VALLEY CITY, NO 1, MEDAN SYED PUTRA UTARA, 59200 KUALA LUMPUR, MALAYSIA

 General Line
 : 603-2288 8882

 Client Services Tel
 : 603-2288 8833

 Fax
 : 603-2288 8889

Client Services Email Company Website

I : clientservices@opusasset.com : https://www.opusasset.com/

Settle Date	Security	-										
	Code	Currency	Quantity	Sales Price (Clean)	YTM Sell (Clean)	Sales Proceed (A)	Accrued Profit (B)	Total Sales Proceed (A)+(B)	Total Clean Cost (C)	Realised Gain/(Loss) (A)-(C)	Broker	*Trad Typ
29												
21/Jan/2025	VK220493	MYR	1,575,000.00	103.930	3.8800	1,636,897.50	1,712.22	1,638,609.72	1,736,595.00	(99,697.50)	RHB Investment Bank Berhad	
12.26												
21/Jan/2025	VQ130303	MYR	1,000,000.00	100.930	4.2200	1,009,300.00	6,506.85	1,015,806.85	1,012,700.00	(3,400.00)	RHB Investment Bank Berhad	
12.27												
21/Jan/2025	VR130304	MYR	2,000,000.00	101.190	4.3000	2,023,800.00	13,013.70	2,036,813.70	2,030,200.00	(6,400.00)	RHB Investment Bank Berhad	
4.85% 22.12.26												
21/Jan/2025	VS110514	MYR	500,000.00	101.870	3.8300	509,350.00	1,926.71	511,276.71	507,550.00	1,800.00	RHB Investment Bank Berhad	
0.01.29												
23/Jan/2025	VQ160012	MYR	1,250,000.00	105.490	4.0500	1,318,625.00	33,832.19	1,352,457.19	1,319,400.00	(775.00)	Malayan Banking Berhad	
5												
23/Jan/2025	VR110450	MYR	3,000,000.00	101.200	4.1200	3,036,000.00	25,224.66	3,061,224.66	3,161,700.00	(125,700.00)	Malayan Banking Berhad	
	21/Jan/2025 2.26 21/Jan/2025 2.27 21/Jan/2025 .85% 22.12.26 21/Jan/2025 01.29 23/Jan/2025	21/Jan/2025 VK220493 2.26 VQ130303 21/Jan/2025 VQ130303 2.27 VR130304 21/Jan/2025 VR130304 .85% V2.12.26 21/Jan/2025 VS110514 01.29 VQ160012 33 VQ160012	21/Jan/2025 VK220493 MYR 2.26 21/Jan/2025 VQ130303 MYR 2.27 21/Jan/2025 VR130304 MYR .85% 22.12.26 21/Jan/2025 VS110514 MYR 01.29 23/Jan/2025 VQ160012 MYR	21/Jan/2025 VK220493 MYR 1,575,000.00 2.26 VQ130303 MYR 1,000,000.00 2.27 VR130304 MYR 2,000,000.00 2.85% 22.12.26 VS110514 MYR 500,000.00 01.29 23/Jan/2025 VQ160012 MYR 1,250,000.00 5	21/Jan/2025 VK220493 MYR 1,575,000.00 103.930 2.26 VQ130303 MYR 1,000,000.00 100.930 2.27 VQ130304 MYR 2,000,000.00 101.190 2.85% 22.12.26 VS110514 MYR 500,000.00 101.870 01.29 23/Jan/2025 VQ160012 MYR 1,250,000.00 105.490 5 V S S S S S S	21/Jan/2025 VK220493 MYR 1,575,000.00 103.930 3.8800 2.26 VQ130303 MYR 1,000,000.00 100.930 4.2200 2.27 VQ130304 MYR 2,000,000.00 101.190 4.3000 2.85% 22.12.26 VS110514 MYR 500,000.00 101.870 3.8300 01.29 23/Jan/2025 VQ160012 MYR 1,250,000.00 105.490 4.0500	21/Jan/2025 VK220493 MYR 1,575,000.00 103.930 3.8800 1,636,897.50 2.26 VQ130303 MYR 1,000,000.00 100.930 4.2200 1,009,300.00 2.27 VR130304 MYR 2,000,000.00 101.190 4.3000 2,023,800.00 .85% 22.12.26 VS110514 MYR 500,000.00 101.870 3.8300 509,350.00 .01.29 VQ160012 MYR 1,250,000.00 105.490 4.0500 1,318,625.00 .6	21/Jan/2025 VK220493 MYR 1,575,000.00 103.930 3.8800 1,636,897.50 1,712.22 2.26 VQ130303 MYR 1,000,000.00 100.930 4.2200 1,009,300.00 6,506.85 2.27 VR130304 MYR 2,000,000.00 101.190 4.3000 2,023,800.00 13,013.70 .85% 22.12.26 VS110514 MYR 500,000.00 101.870 3.8300 509,350.00 1,926.71 01.29 23/Jan/2025 VQ160012 MYR 1,250,000.00 105.490 4.0500 1,318,625.00 33,832.19 3 S <td>21/Jan/2025 VK220493 MYR 1,575,000.00 103.930 3.8800 1,636,897.50 1,712.22 1,638,609.72 2.26 VQ130303 MYR 1,000,000.00 100.930 4.2200 1,009,300.00 6,506.85 1,015,806.85 2.27 V1Jan/2025 VR130304 MYR 2,000,000.00 101.190 4.3000 2,023,800.00 13,013.70 2,036,813.70 85% 22.12.26 VS110514 MYR 500,000.00 101.870 3.8300 509,350.00 1,926.71 511,276.71 01.29 VQ160012 MYR 1,250,000.00 105.490 4.0500 1,318,625.00 33,832.19 1,352,457.19 5 S<td>21/Jan/2025 VK220493 MYR 1,575,000.00 103.930 3.8800 1,636,897.50 1,712.22 1,638,609.72 1,736,595.00 2.26 VQ130303 MYR 1,000,000.00 100.930 4.2200 1,009,300.00 6,506.85 1,015,806.85 1,012,700.00 2.27 VR130304 MYR 2,000,000.00 101.190 4.3000 2,023,800.00 13,013.70 2,036,813.70 2,030,200.00 .85% 22.12.26 VS110514 MYR 500,000.00 101.870 3.8300 509,350.00 1,926.71 511,276.71 507,550.00 01.29 VQ160012 MYR 1,250,000.00 105.490 4.0500 1,318,625.00 33,832.19 1,352,457.19 1,319,400.00</td><td>21/Jan/2025 VK220493 MYR 1,575,000.00 103.930 3.8800 1,636,897.50 1,712.22 1,638,609.72 1,736,595.00 (99,697.50) 2.26 VQ130303 MYR 1,000,000.00 100.930 4.2200 1,009,300.00 6,506.85 1,015,806.85 1,012,700.00 (3,400.00) 2.27 VR130304 MYR 2,000,000.00 101.190 4.3000 2,023,800.00 13,013.70 2,036,813.70 2,030,200.00 (6,400.00) .85% 22.12.26 VS110514 MYR 500,000.00 101.870 3.8300 509,350.00 1,926.71 511,276.71 507,550.00 1,800.00 01.29 VQ160012 MYR 1,250,000.00 105.490 4.0500 1,318,625.00 33,832.19 1,352,457.19 1,319,400.00 (775.00) 5 V 1,260,012 MYR 1,250,000.00 105.490 4.0500 1,318,625.00 33,832.19 1,352,457.19 1,319,400.00 (775.00)</td><td>21/Jan/2025 VK220493 MYR 1,575,000.00 103.930 3.8800 1,636,897.50 1,712.22 1,638,609.72 1,736,595.00 (99,697.50) RHB Investment Bank Berhad 2.26 VQ130303 MYR 1,000,000.00 100.930 4.2200 1,009,300.00 6,506.85 1,015,806.85 1,012,700.00 (3,400.00) RHB Investment Bank Berhad 2.27 Y1/Jan/2025 VR130304 MYR 2,000,000.00 101.190 4.3000 2,023,800.00 13,013.70 2,036,813.70 2,030,200.00 (6,400.00) RHB Investment Bank Berhad .85% 22.12.26 Y5110514 MYR 500,000.00 101.870 3.8300 509,350.00 1,926.71 511,276.71 507,550.00 1,800.00 RHB Investment Bank Berhad .21/Jan/2025 VS110514 MYR 1,250,000.00 101.870 3.8300 509,350.00 1,926.71 511,276.71 507,550.00 1,800.00 RHB Investment Bank Berhad .229 YQ160012 MYR 1,250,000.00 105.490 4.0500 1,318,625.00 33,832.19 1,352,457.19 1,319,400.00 (775.00) Malayan Banking Berhad </td></td>	21/Jan/2025 VK220493 MYR 1,575,000.00 103.930 3.8800 1,636,897.50 1,712.22 1,638,609.72 2.26 VQ130303 MYR 1,000,000.00 100.930 4.2200 1,009,300.00 6,506.85 1,015,806.85 2.27 V1Jan/2025 VR130304 MYR 2,000,000.00 101.190 4.3000 2,023,800.00 13,013.70 2,036,813.70 85% 22.12.26 VS110514 MYR 500,000.00 101.870 3.8300 509,350.00 1,926.71 511,276.71 01.29 VQ160012 MYR 1,250,000.00 105.490 4.0500 1,318,625.00 33,832.19 1,352,457.19 5 S <td>21/Jan/2025 VK220493 MYR 1,575,000.00 103.930 3.8800 1,636,897.50 1,712.22 1,638,609.72 1,736,595.00 2.26 VQ130303 MYR 1,000,000.00 100.930 4.2200 1,009,300.00 6,506.85 1,015,806.85 1,012,700.00 2.27 VR130304 MYR 2,000,000.00 101.190 4.3000 2,023,800.00 13,013.70 2,036,813.70 2,030,200.00 .85% 22.12.26 VS110514 MYR 500,000.00 101.870 3.8300 509,350.00 1,926.71 511,276.71 507,550.00 01.29 VQ160012 MYR 1,250,000.00 105.490 4.0500 1,318,625.00 33,832.19 1,352,457.19 1,319,400.00</td> <td>21/Jan/2025 VK220493 MYR 1,575,000.00 103.930 3.8800 1,636,897.50 1,712.22 1,638,609.72 1,736,595.00 (99,697.50) 2.26 VQ130303 MYR 1,000,000.00 100.930 4.2200 1,009,300.00 6,506.85 1,015,806.85 1,012,700.00 (3,400.00) 2.27 VR130304 MYR 2,000,000.00 101.190 4.3000 2,023,800.00 13,013.70 2,036,813.70 2,030,200.00 (6,400.00) .85% 22.12.26 VS110514 MYR 500,000.00 101.870 3.8300 509,350.00 1,926.71 511,276.71 507,550.00 1,800.00 01.29 VQ160012 MYR 1,250,000.00 105.490 4.0500 1,318,625.00 33,832.19 1,352,457.19 1,319,400.00 (775.00) 5 V 1,260,012 MYR 1,250,000.00 105.490 4.0500 1,318,625.00 33,832.19 1,352,457.19 1,319,400.00 (775.00)</td> <td>21/Jan/2025 VK220493 MYR 1,575,000.00 103.930 3.8800 1,636,897.50 1,712.22 1,638,609.72 1,736,595.00 (99,697.50) RHB Investment Bank Berhad 2.26 VQ130303 MYR 1,000,000.00 100.930 4.2200 1,009,300.00 6,506.85 1,015,806.85 1,012,700.00 (3,400.00) RHB Investment Bank Berhad 2.27 Y1/Jan/2025 VR130304 MYR 2,000,000.00 101.190 4.3000 2,023,800.00 13,013.70 2,036,813.70 2,030,200.00 (6,400.00) RHB Investment Bank Berhad .85% 22.12.26 Y5110514 MYR 500,000.00 101.870 3.8300 509,350.00 1,926.71 511,276.71 507,550.00 1,800.00 RHB Investment Bank Berhad .21/Jan/2025 VS110514 MYR 1,250,000.00 101.870 3.8300 509,350.00 1,926.71 511,276.71 507,550.00 1,800.00 RHB Investment Bank Berhad .229 YQ160012 MYR 1,250,000.00 105.490 4.0500 1,318,625.00 33,832.19 1,352,457.19 1,319,400.00 (775.00) Malayan Banking Berhad </td>	21/Jan/2025 VK220493 MYR 1,575,000.00 103.930 3.8800 1,636,897.50 1,712.22 1,638,609.72 1,736,595.00 2.26 VQ130303 MYR 1,000,000.00 100.930 4.2200 1,009,300.00 6,506.85 1,015,806.85 1,012,700.00 2.27 VR130304 MYR 2,000,000.00 101.190 4.3000 2,023,800.00 13,013.70 2,036,813.70 2,030,200.00 .85% 22.12.26 VS110514 MYR 500,000.00 101.870 3.8300 509,350.00 1,926.71 511,276.71 507,550.00 01.29 VQ160012 MYR 1,250,000.00 105.490 4.0500 1,318,625.00 33,832.19 1,352,457.19 1,319,400.00	21/Jan/2025 VK220493 MYR 1,575,000.00 103.930 3.8800 1,636,897.50 1,712.22 1,638,609.72 1,736,595.00 (99,697.50) 2.26 VQ130303 MYR 1,000,000.00 100.930 4.2200 1,009,300.00 6,506.85 1,015,806.85 1,012,700.00 (3,400.00) 2.27 VR130304 MYR 2,000,000.00 101.190 4.3000 2,023,800.00 13,013.70 2,036,813.70 2,030,200.00 (6,400.00) .85% 22.12.26 VS110514 MYR 500,000.00 101.870 3.8300 509,350.00 1,926.71 511,276.71 507,550.00 1,800.00 01.29 VQ160012 MYR 1,250,000.00 105.490 4.0500 1,318,625.00 33,832.19 1,352,457.19 1,319,400.00 (775.00) 5 V 1,260,012 MYR 1,250,000.00 105.490 4.0500 1,318,625.00 33,832.19 1,352,457.19 1,319,400.00 (775.00)	21/Jan/2025 VK220493 MYR 1,575,000.00 103.930 3.8800 1,636,897.50 1,712.22 1,638,609.72 1,736,595.00 (99,697.50) RHB Investment Bank Berhad 2.26 VQ130303 MYR 1,000,000.00 100.930 4.2200 1,009,300.00 6,506.85 1,015,806.85 1,012,700.00 (3,400.00) RHB Investment Bank Berhad 2.27 Y1/Jan/2025 VR130304 MYR 2,000,000.00 101.190 4.3000 2,023,800.00 13,013.70 2,036,813.70 2,030,200.00 (6,400.00) RHB Investment Bank Berhad .85% 22.12.26 Y5110514 MYR 500,000.00 101.870 3.8300 509,350.00 1,926.71 511,276.71 507,550.00 1,800.00 RHB Investment Bank Berhad .21/Jan/2025 VS110514 MYR 1,250,000.00 101.870 3.8300 509,350.00 1,926.71 511,276.71 507,550.00 1,800.00 RHB Investment Bank Berhad .229 YQ160012 MYR 1,250,000.00 105.490 4.0500 1,318,625.00 33,832.19 1,352,457.19 1,319,400.00 (775.00) Malayan Banking Berhad



B-19-2, NORTHPOINT OFFICES, MID VALLEY CITY, NO 1, MEDAN SYED PUTRA UTARA, 59200 KUALA LUMPUR, MALAYSIA

 General Line
 : 603-2288 8882

 Client Services Tel
 : 603-2288 8833

 Fax
 : 603-2288 8889

Client Services Email Company Website

nail : clientservices@opusasset.com te : https://www.opusasset.com/

OPUS SHARIAH DIF

Trade Date	Settle Date	Security Code	Currency	Quantity	Sales Price (Clean)	YTM Sell (Clean)	Sales Proceed (A)	Accrued Profit (B)	Total Sales Proceed (A)+(B)	Total Clean Cost (C)	Realised Gain/(Loss) (A)-(C)	Broker	*Tra Ty
PLUS 5.017% 12. 21/Jan/2025	01.38 23/Jan/2025	VT220515	MYR	500,000.00	109.670	4.0500	548,350.00	687.26	549,037.26	550,600.00	(2.250.00) M	alayan Banking Berhad	
	257 0417 2025	11220010		500,000.00	1071070		5 10,550100	00/120	517,007.120	550,000.00	(2,250100) 11	aayan banang bernad	
			-			-							
			MYR _	9,825,000.00		-	10,082,322.50	82,903.59	10,165,226.09	10,318,745.00	(236,422,50)		

Note

* Trade Type:

0 - Normal Trade

1 - Cross Trade

2 - Matured